

High-Definition Wireless Ultrasound for



Regional Anesthesia



Visualize Your Needle in High-Definition for Safe Procedures

Optimize patient comfort and minimize complications. Wireless and pocket-sized, Clarius delivers the high-definition imaging and performance of traditional systems in a highly affordable ultra-mobile scanner. With 8 times the processing power of most handhelds, you get clear visualization of your needle and target anatomy for safe, accurate procedures, every time.

- Use ultrasound to guide a supraclavicular block in the pre-op area
- Visualize an intra-articular injection in the operating room
- Confirm correct positioning of a continuous catheter
- Run to the post-anesthetic care unit for a pectoralis nerve block
- Visualize your needle, nerve, and vessels for every procedure



Clarius L7 HD3 Linear Scanner

Frequency: 4-13 MHz Max Depth: 11 cm



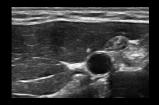
Clarius L15 HD3 High-Freq. Scanner

Frequency: 5-15 MHz Max Depth: 7 cm



Clarius C3 HD3
Curvilinear Scanner

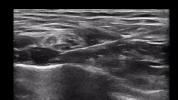
Frequency: 2-6 MHz Max Depth: 40 cm



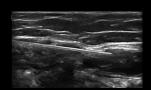
Axillary Nerve



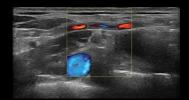
Infraclavicular Plexus



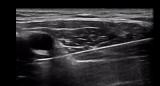
Supraclavicular Brachial Plexus Block



Axillary Nerve Injection



Supraclav Brachial Plexus



Adductor Canal Block





Wireless ultrasound enables me to focus more on my patient without having wires get in the way of my nerve block. The third generation Clarius is amazing. The image quality is superior. It connects seamlessly. I mean, it's light, it's small, and it's easier to handle when performing a procedure. It's cheaper, more portable and has greater flexibility than the traditional ultrasound machines."

Dr. David Rosenblum, MD - Anesthesiologist

Image Clarity You Can Trust for Regional Anesthesia



High-Definition

8 beamformers, 192 piezoelectric elements, and Al deliver high performance and resolution.



Wireless

Steadfast connection. Total freedom. Without cords, cleaning and disinfection are simple and fast.



Easy To Use

Friendly AI-powered app for your Apple or Android automatically delivers the best imaging.



Ultra-Portable

Clarius fits in your pocket to guide safe regional blocks anywhere.



Specialized

Al-powered with specialized MSK presets for anesthesia.



Exam Management

Seamlessly transfer saved images and videos to PACS servers through the current DICOM web standard.





The beauty of the wireless ultrasound is it's so mobile, lightweight, and it's so easy to use. It improves your speed of being able to do the block, and it actually improves the duration of the block because you're getting more local around the target nerve versus doing it blind."

Dr. Gregory Hickman - Anesthesiologist









Advanced MSK Package

The Advanced MSK Package offers more flexibility for users who need additional customizations for examinations and procedures for various joint spaces and MSK related anatomy.



Dedicated Presets

Optimize imaging with presets for shoulder, elbow, hand/wrist, knee, foot/ankle, hip, spine, and more.



Needle Enhance

Enhance the visualization of needles when performing guided procedures.



Specialized Measurements

Save time and improve reporting by having pre-labeled measurements at your disposal.

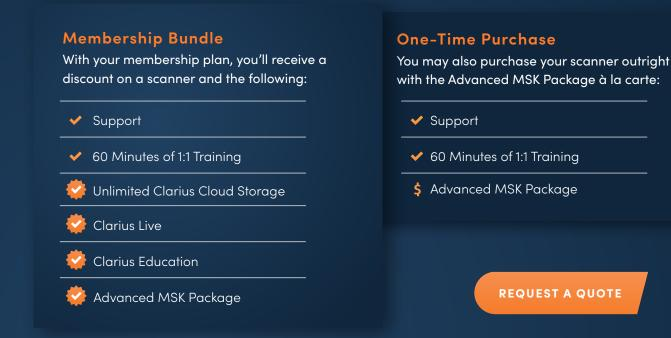
Additional Features

- DICOM
- Elastography

Split Screen Mode

Clarius Membership

The Advanced MSK Package is included with your Clarius Membership.



Clarius is on a mission to make accurate, easy-to-use, affordable ultrasound available to all medical professionals in every specialty. Our ultra-portable wireless scanners deliver best-in-class imaging with an easy-to-use app for iOS and Android that is powered by artificial intelligence and connected to the cloud. More than two million high-definition scans have been performed using Clarius wireless scanners, now available in over 90 countries worldwide.

Clarius Mobile Health

2985 Virtual Way #130, Vancouver, BC, V5M 4X7 Canada hello@clarius.com Phone 1–778–800–9975