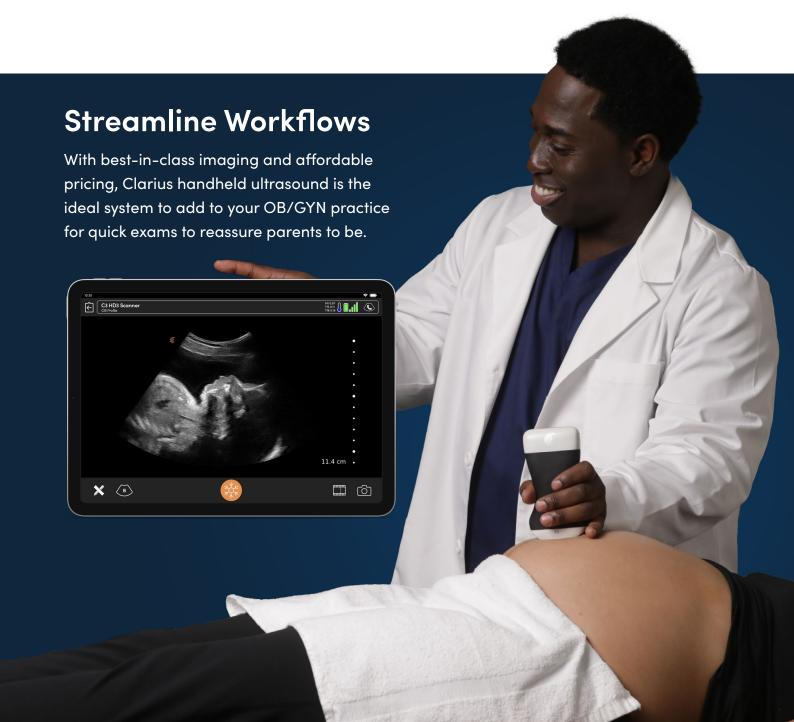


# High-Definition Wireless Ultrasound for OB/GYN





# Improve Diagnostic Confidence with Al-Powered Imaging

Why wait for access to a bulky ultrasound system? Affordable and wireless, Clarius streamlines OB/GYN exams. Ideal for first visits, quick check-ups, and when you need to investigate pelvic pain, pre-term labor symptoms, and fetal viability, the Clarius C3 HD3 convex and EC7 HD3 endocavity scanners deliver the image quality you need for a confident assessment.

- Confirm fetal viability and location of the pregnancy
- Detect early intrauterine pregnancy under 10 weeks
- Estimate gestational age and measure heart rate
- Assess fetal lie, placental position in third trimester
- Perform biometric measurements for singleton or multiple pregnancies
- Determine amniotic fluid volume and Biophysical Profile scoring
- Confirm IUD position
- Perform antral follicle count for IVF



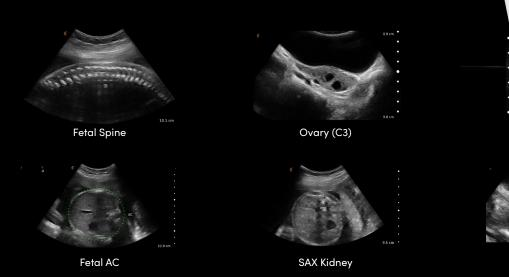


Frequency: 2-6 MHz Max Depth: 40 cm



Clarius EC7 HD3
Endocavity Scanner

Frequency: 3-10 MHz Max Depth: 15 cm





Diaphragm





I find that I'm using it more often because it seamlessly fits in as an extension of the physical exam. I'm very impressed. It's quite a bit smaller and lighter, so it fits very nicely into my hand and is very simple and easy to use. It's very sleek. The image quality's been excellent. It's very crisp and clean and definitely in comparison to the previous cart-based ultrasound we were using, it's been night and day."

## High–Resolution Ultrasound in a Portable Wireless Scanner



#### **High-Definition**

Octal Beamforming technology and 192 piezoelectric elements deliver high performance and resolution.



#### Easy To Use

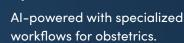
Friendly Al-powered app for your Apple or Android automatically delivers the best imaging.



#### Wireless

Steadfast connection. Total freedom. Without cords, cleaning and disinfection are simple and fast.







#### Ultra-Portable

Ideal for small spaces, Clarius fits in your pocket. Take it anywhere!



#### Clarius Cloud

Manage your exams and build reports anywhere, anytime with unlimited Clarius Cloud storage.





The image quality of the Clarius on our iPad is far superior to what we had before. It is easy to enlarge images to point things out to patients. The touch screen is fantastic and very intuitive. This is a great product."

Dr. Brian Driedger, MD









### **Advanced OB Package**

Get the additional flexibility you need with additional tools for more advanced obstetrical scanning. The new labor and delivery preset optimizes imaging during labor with tools like angle of progression.



#### **Advanced Measurements**

Measure and report on gestational age through packages for long bones, cranial, and trunk anatomy.

**Additional Features** 



#### **Growth Tables**

Automatically generate comprehensive growth charts included within PDF reports.

- Advanced Outputs
- DICOM
- Elastography
- Pulsed Wave Doppler



#### Act One™

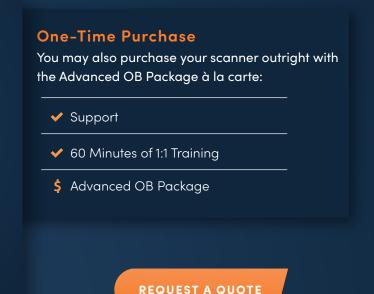
Delight patients by emailing them an animated movie automatically created from select images and video clips.

- Procedure Recording Mode
- Specialized Presets
- Split Screen Mode

### Clarius Membership

The Advanced OB Package is included with your Clarius Membership.





Clarius is on a mission to make accurate, easy-to-use, affordable ultrasound available to all medical professionals in every specialty. Our ultra-portable wireless scanners deliver best-in-class imaging with an easy-to-use app for iOS and Android that is powered by artificial intelligence and connected to the cloud. More than two million high-definition scans have been performed using Clarius wireless scanners, now available in over 90 countries worldwide.

#### **Clarius Mobile Health**

2985 Virtual Way #130, Vancouver, BC, V5M 4X7 Canada hello@clarius.com Phone 1-778-800-9975